


## German Alu Taper Tool – professional tool part number: 502

## **Inhalt:**

- > 1x German Alu Taper Tool
- ➤ 1x "sleeves" for German Alu Taper Tool
- > 2x self-tapping screws, screw thread is formed by itself
- ➤ 2x blades for Alu Taper Tool


Carefully take out one of the blades (Warning! Risk of injury) and place into the blade mountings containing the drilling.



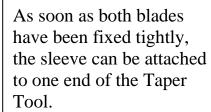
Bahnhofstr. 151 D-96145 Seßlach Tel:+49 9569 188 91 - 40 Fax: +49 9569 188 91 - 42

Fax: +49 9569 188 91 - 40 www.by-beier-germany.de info@beier-distribution.de





Repeat this action for the second blade.





Slide the shaft into it to form a tip respectively bearpaw nock.

Have fun with your professional tool "German Alu Taper Tool"

Beier Distribution e.K.

Bahnhofstr. 151

D-96145 Seßlach

Tel:+49 9569 188 91 - 40

Fax: +49 9569 188 91 - 42

www.by-beier-germany.de
info@beier-distribution.de